

BAPTIST CHURCH

Online Giving

## Online Giving

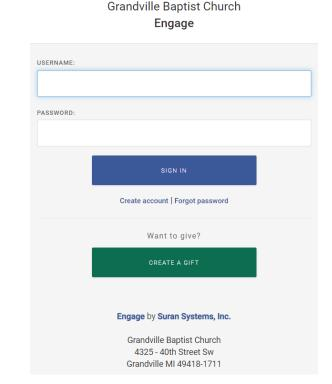
Go to the church website (<a href="https://grandvillebaptist.org/">https://grandvillebaptist.org/</a>) and click the link on the "Online Giving" link at the top of the page



There are two ways to submit a gift online:

- Create an Account this allows you to set up recurring gifts and manage your profile
- 2. Give as Guest this allows you to give once

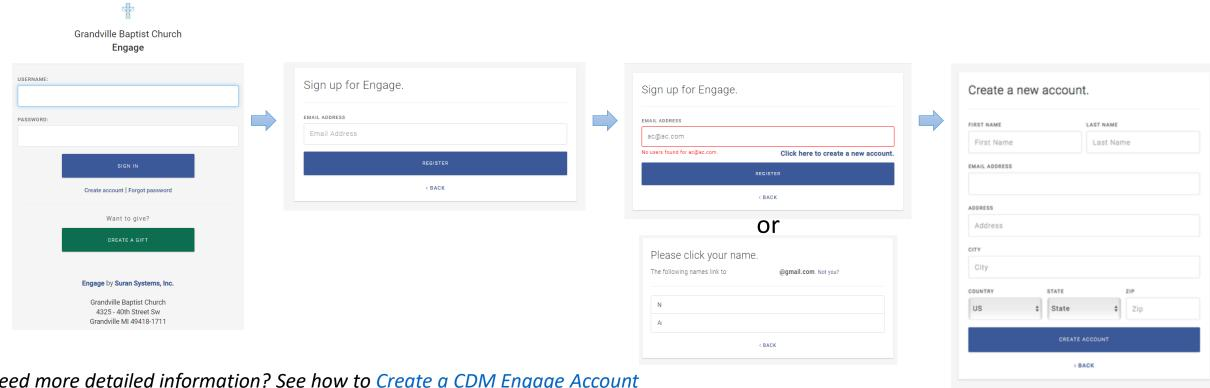
**Note:** When giving as a guest, after entering your information you will have the option to create an account if you choose to



## Option 1: Create Account

When you select "Create Account" you'll need to enter some information up front.

Enter your email address. If that email is already in the system you'll see a list of people in your household. Otherwise it will ask you to create a new account. Once completed, an email will be sent to verify your email address and finish creating your account.

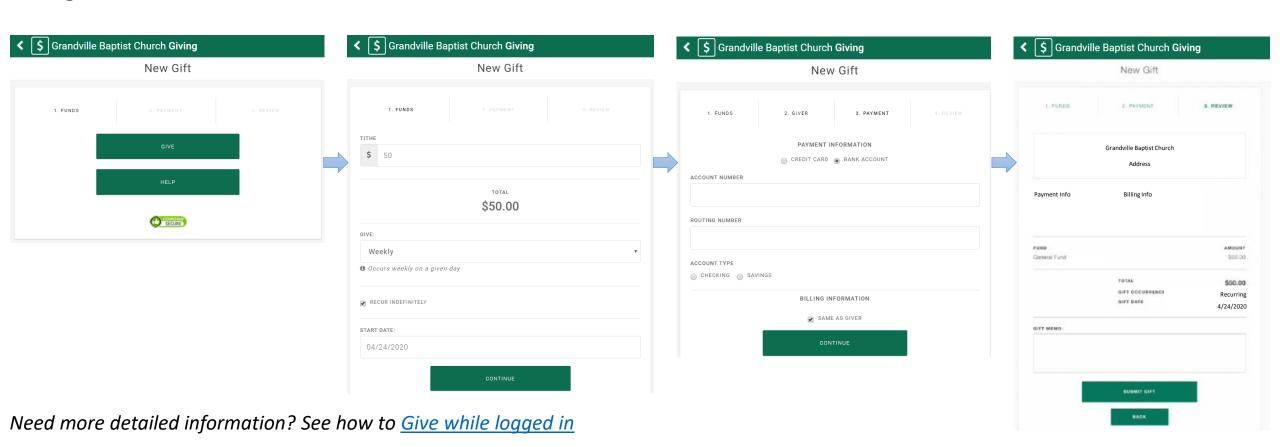


Need more detailed information? See how to Create a CDM Engage Account

## Option 1: Create a Recurring Gift (cont.)

After creating an account and logging in, choose Giving from the Menu in the top right of the screen

From there, you can follow the steps to give a gift: Choose Fund, Funds, Payment and Review. Note that gifts can be one-time or scheduled.



## Option 2: Give as a Guest

Giving as a guest is simple and easy, but cannot be scheduled to repeat.

Follow the steps to give a gift: Funds, Giver, Payment and Review. Note that this gift can be given anonymously but will not be available for year-end tax deductible receipts.

